August 14, 2023 TRANSPORT ACTIVITIES Air Transport Flash Statistics June 2023

MOVEMENT OF PASSENGERS AT NATIONAL AIRPORTS REACHED RECORD VALUES IN THE 1ST HALF OF 2023

In **June 2023**, 6.4 million passengers and 17.9 thousand tonnes of freight and mail were handled at national airports, corresponding to year-on-year variations of +11.4% and -1.9%, respectively, compared to June 2022. Vis-à-vis June 2019, there were increases of 8.4% and 9.3%, in the same order.

Since the beginning of 2023, there have been monthly historical highs of passengers at national airports. In June 2023, there was a daily average of 107 thousand passengers disembarked at national airports, a value higher than the one registered in June 2022 (95.9 thousand; +11.6%) and 9.1% above the one recorded in June 2019 (98.1 thousand).

In the **first half of 2023**, the number of passengers increased by 28.4% compared with the first half of 2022, while the movement of freight and mail recorded a slight decrease (-0.8%). Compared with the first half of 2019, there were increases of 12.0% and 9.4%, respectively.

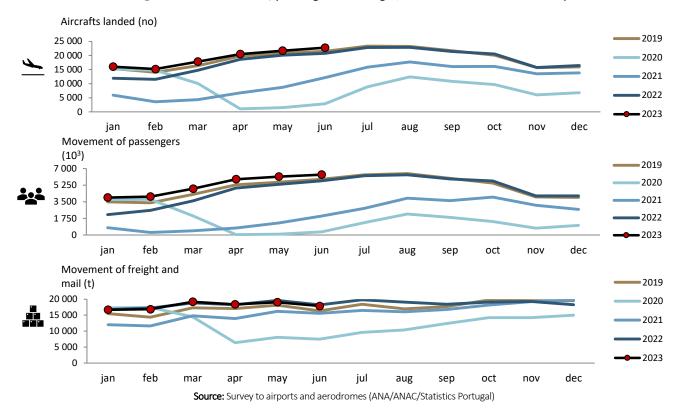
Considering the volume of passengers disembarked and embarked on international flights in the first semester of 2023, the United Kingdom was the main country of origin and destination of flights, with year-on-year growths of 23.7% in the number of disembarked passengers and 24.9% in the number of embarked passengers, vis-à-vis the first half of 2022. France occupied the second position, with increases of 23.3% and 23.7%, in the same order, followed by Spain, with very significant increases compared to the first half of 2022 (+47.5%, both as a country of origin and as a country of destination of flights).

Monthly traffic at national airports

In **June 2023**, 22.8 thousand commercial aircrafts landed at national airports, corresponding to 6.4 million passengers (embarked, disembarked and direct transits) and 17.9 thousand tonnes of freight and mail were handled (+9.6%; +11.4% and -1.9%, respectively, vis-à-vis June 2022). Compared to June 2019, there were increases of 6.1%, 8.4% and 9.3%, in the same order.

TRANSPORT ACTIVITIES - Air transport flash statistics – June 2023

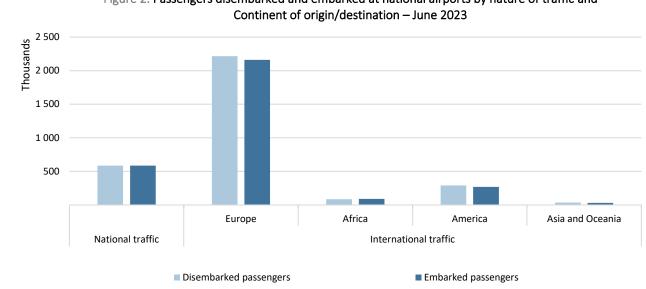
Figure 1. Aircrafts landed, passengers and freight/mail movement at national airports



In June 2023, 81.7% of passengers disembarked at national airports corresponded to international traffic, reaching 2.6 million passengers, mostly from the European continent (68.9% of the total), corresponding to an increase of 12.1% compared to June 2022. The American continent was the second main origin, concentrating 9.0% of the total passengers disembarked (+11.7%).

Regarding embarked passengers, 81.3% corresponded to international traffic, totalling 2.6 million passengers, having as main destination airports in the European continent (68.9% of the total), recording an increase of 11.3% compared to June 2022. Airports in the American continent were the second main destination of embarked passengers (8.6% of the total; +16.7%).

Figure 2. Passengers disembarked and embarked at national airports by nature of traffic and Continent of origin/destination – June 2023



Source: Survey to airports and aerodromes (ANA/ANAC/Statistics Portugal)

The daily movement of aircrafts and passengers is typically influenced by seasonal and weekly cycle fluctuations and was significantly affected by the impact of the pandemic in 2020 and 2021, showing a recovery over 2022.

Since the beginning of 2023, there have been monthly historical highs passengers at national airports. In June 2023, there was a daily average of 107 thousand passengers disembarked at national airports, a value higher than the one registered in June 2022 (95.9 thousand; +11.6%) and 9.1% above the one recorded in June 2019 (98.1 thousand).

passengers (10³) 120 900 110 800 100 700 90 600 80 70 500 60 400 50 300 40 30 200 20 100 10 0 0 Jan Feb ⋽ Jan Jun 2019 -2021 --2020 **—** 2020 -2022 --2021 -2022 ---2023

Figure 3. Aircrafts landed and disembarked passengers at national airports – daily

Source: Survey to airports and aerodromes (ANA/ANAC/Statistics Portugal)

TRANSPORT ACTIVITIES - Air transport flash statistics - June 2023

Accumulated traffic at national airports

In the **first half of 2023**, the movement of passengers at national airports increased by 28.4% compared with the first half of 2022 (+12.0% vis-à-vis the same period in 2019). The movement of passengers in Lisboa airport corresponded to 50.8% of total handled passengers (15.9 million), increasing by 30.9% vis-à-vis the same period of 2022 (+8.7% compared with the first half of 2019). Porto airport concentrated 22.6% of total passengers handled and increased by 28.1% (+14.9% vis-à-vis the same period in 2019). Faro airport increased by 20.6% (+5.2% compared to the first half of 2019).

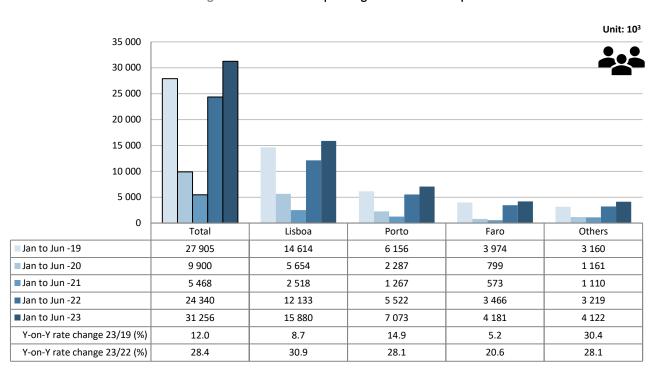


Figure 4. Movement of passengers at national airports

Source: Survey to airports and aerodromes (ANA/ANAC/Statistics Portugal)

Considering the volume of passengers disembarked and embarked on international flights in the first half of 2023, the United Kingdom was the main country of origin and destinations of flights, with year-on-year growths of 23.7% in the number of disembarked passengers and 24.9% in the number of embarked passengers, vis-à-vis the first half of 2022. France occupied the second position, with increases of 23.3% and 23.7%, in the same order, followed by Spain, with very significant increases compared to the first half of 2022 (+47.5%, both as a country of origin and as a country of destination of flights).

Table 1. Main countries of origin and destination of flights with passengers at national airports

	Country of	Jan to Jun 2023	
Ranking	origin (of the flight)	Passengers disembarked (10 ³)	Y-on-Y growth rate (%)
1	United Kingdom	2 193.0	23.7
2	France	2 096.3	23.3
3	Spain	1 644.1	47.5
4	Germany	1 110.0	10.6
5	Italy	754.7	48.1

	Country of	Jan to Jun 2023	
Ranking	destination (of the flight)	Passengers embarked (10 ³)	Y-on-Y growth rate (%)
1	United Kingdom	2 150.3	24.9
2	France	2 087.7	23.7
3	Spain	1 613.3	47.5
4	Germany	1 109.5	10.8
5	Italy	753.8	47.4

Source: Survey to airports and aerodromes (ANA/ANAC/Statistics Portugal)

In the first half of 2023, there was a slight decrease in freight and mail handled at national airports (-0.8%; +9.4% compared with the first half of 2019). The movement of freight and mail at Lisboa airport represented 74.8% of the total, corresponding to 80.8 thousand tonnes (+0.8%; +12.2% compared with the first half of 2019).

Considering the group of other airports, the movement of freight and mail decreased by 5.3% (+2.1% vis-à-vis the first half of 2019).

Unit: tonnes 120 000 100 000 80 000 60 000 40 000 20 000 Lisboa Total Others Jan to Jun -19 98 719 72 020 26 699 ■ Jan to Jun -20 71 124 47 397 23 727 Jan to Jun -21 84 197 56 883 27 315 ■ Jan to Jun -22 108 951 80 149 28 803 108 046 80 783 27 263 ■ Jan to Jun -23 Y-on-Y rate change 23/19 (%) 9.4 12.2 2.1 Y-on-Y rate change 23/22 (%) -0.8 0.8 -5.3

Figure 5. Freight and mail movement at national airports

Source: Survey to airports and aerodromes (ANA/ANAC/Statistics Portugal)

TRANSPORT ACTIVITIES - Air transport flash statistics – June 2023

METHODOLOGICAL NOTES

In this Press Release the following statistical data are used:

2023: preliminary results;

2022: provisional results;

2019, 2020 e 2021: definitive results.

Main national airports (considered in this Press Release as national airports): Lisboa, Porto, Faro, Ponta Delgada, Madeira, Porto Santo, Beja, Horta, Flores, Santa Maria, Terceira, Pico, Graciosa, São Jorge, Corvo, Portimão, Bragança, Cascais, Vila Real and Viseu.

SOURCES: Survey to airports and aerodromes (ANA/ANAC/Statistics Portugal)

MAIN CONCEPTS:

Commercial aviation - Air transport flight performed for the public transport of passengers, freight or mail, for remuneration and for hire.

Commercial air traffic - Movement of aircrafts, passengers, freight and mail in commercial aviation.

Monthly indicators at Statistics Portugal portal:

<u>Aircrafts landed (No.) in airports by Geographic localization, Type of traffic and Nature of traffic; Monthly</u>
Aircrafts landed (No.) in airports by Continent of origin; Monthly

Aircrafts take-offs (No.) in airports by Geographic localization, Type of traffic and Nature of traffic; Monthly

Disembarked passengers (No.) in airports by Geographic localization, Type of traffic and Nature of traffic; Monthly

Disembarked passengers (No.) in Airports by Continent of origin; Monthly

Embarked passengers (No.) in airports by Geographic localization, Type of traffic and Nature of traffic; Monthly

Embarked passengers (No.) in airports by Destination continent; Monthly

Passengers in direct transit (No.) in airports by Geographic localization, Type of traffic and Nature of traffic; Monthly

Disembarked load (t) in airports by Geographic localization, Type of traffic and Nature of traffic; Monthly

Embarked load (t) in airports by Geographic localization, Type of traffic and Nature of traffic; Monthly

Disembarked mail (t) in airports by Geographic localization, Type of traffic and Nature of traffic; Monthly

Embarked mail (t) in airports by Geographic localization, Type of traffic and Nature of traffic; Monthly

ACRONYMS AND DESIGNATIONS

ANA Portugal Airports, S.A.

ANAC National Civil Aviation Authority

INE Statistics Portugal

Next Press Release (monthly) - Air Transport Flash Statistics – September 14, 2023

Next Press Release (quarterly) - Transport activities (Q2 2023) - September 7, 2023